

THE HOME BUYERS CHECKLIST

## Getting ready to buy a home?

Buying a new house is one of the most (if not the biggest) investment that a person can make in their life. This can be extremely stressful.

This checklist will help you to be in control every step of the way and feel confident in the process.



## Here are the steps:

- 1. M Building a Foundation
  - ► Find a REALTOR®
  - Know your financials
  - ► Find a mortgage broker/ professional

### 2. The Financials

- Establish a budget
- Get pre-qualified for a mortgage

## 3. Finding Your New Home

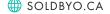
- The fun part
- Find a home
- Make an offer
- ▶ Do your due diligence
- Arrange for homeowner's insurance
- ▶ Do your due diligence

#### 4. The home stretch

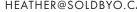
- Finalize financing with your lender
- Final walkthrough of the home
- Closing the deal
- ▶ Move in!













## STEP ONE: BUILDING A FOUNDATION Find a REALTOR®

- Interview a few agents and see if their personality matches your needs/wants. You want to "click"!
- Qualifications your agent should have:
  - Local market knowledge
  - Good reviews or testimonials
  - Financial Knowledge they can walk you through the numbers!
  - Find an agent who works full time in the industry and has a track record.
  - Great time management and communication skills:
  - Did they show up on time & prepared?
  - Do they communicate with you in a way that you understand and feel comfortable.
  - **Network connections:**
- Effective real estate agents rely on their relationships. Do they work with other agents regularly?
  - Share your Housing Goals









## STEP ONE: BUILDING A FOUNDATION Know your financials

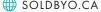
- Maintain great credit
- Pay off as much debt as you can before proceeding
- Your lender will be pulling your credit in the future as a part of the pre-approval process so don't worry about that just yet
  - Compile and save any important financial documents
  - 2 months worth of pay stubs & bank statements
  - 2 years of tax returns & T4's

## STEP ONE: BUILDING A FOUNDATION Find a mortgage broker/professional

- Compare different lenders to understand the benefits and advantages of working with each. Something as simple as a lower rate or term can save you thousands of dollars over the life of the loan.
- If your credit isn't where you want it to be, work on creating a plan with your chosen lender
- Your agent may also be able to help you find someone trustworthy that they have worked with before.











## STEP TWO: THE FINANCIALS Establish a budget

- Saving up 20% of a home's purchase price as a down payment is suggested, but often hard to do in high-priced markets
- If saving up 20% isn't feasible, work with your lender to create the best plan for your needs
- Remember that just because you're approved for a certain amount doesn't mean that you have to spend that amount. Work with your lender and agent to establish a price point and monthly payment that you will be comfortable with.

#### STEP TWO: THE FINANCIALS

## Get pre-qualified for a mortgage

- Ask the lender if you qualify for any special loans, such as VA or FHA.
- Get Pre-Approved; this gives you, your agent, and the lender an estimate of how much you can afford based off of your credit score and past financial documents
- Work with your lender and real estate agent to determine if your file should be underwritten before submitting any offers. This will help to avoid any potential disappointments or delays during the transaction Get your qualification in writing, it can help to include your Pre-Qualification letter with an offer.







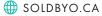


## STEP THREE: FINDING YOUR NEW HOME The fun part

- Meet with your chosen real estate agent to discuss your home buying wish list. Make sure to include:
- Must haves: bed/bath number, garage, etc.
- Nice to haves: pool, jacuzzi, smart home capabilities, etc.
- Things to avoid: pools, busy streets, etc.
- Bring along your pre-approval and lender contact information so you can discuss budget and have your agent connect with your chosen lender.
- Determine different neighborhoods you might want to live in.









needs

must

haves

#### STEP THREE: FINDING YOUR NEW HOME

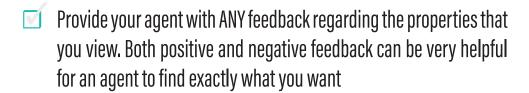
## Find a home

Keep your "Must Haves" Checklist in mind.

Keep a journal or guide of the different houses you're interested in.

Take plenty of pictures to look back at.

Stay within your price range!



wants

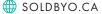
## STEP THREE: FINDING YOUR NEW HOME Make an offer

Work with your agent to establish a strategy to get the most from your offer and have the best chance of it getting accepted.











## STEP THREE: FINDING YOUR NEW HOME Do your due diligence

- Find a reputable and thorough home inspector, if you need suggestions ask your agent.
- A good home inspector will help to ensure that you don't end up in a "money pit," for example, a property with lots of electricity, plumbing or foundation issues.
- An inspector will also report any issues found with the home that will allow you to ask for repairs during negotiations.
  - If work is needed to be done on the property, strategize with your agent to submit a request for repairs.
  - Review disclosures and paperwork with your agent.
  - If you will be making any additions or construction to the property, such as adding a pool or a guest house, check with city building department to ensure zoning allows for those upgrades.
  - Review title report with title representative and agent to ensure that there are no unknown easements or liens on the property, for an agent to find exactly what you want

## STEP THREE: FINDING YOUR NEW HOME Arrange for homeowner's insurance

Search for a homeowner's insurance policy with great coverage at a reasonable cost. Ask your lender for suggestions if necessary.











#### STEP FOUR: THE HOME STRETCH

## Finalize financing with your lender

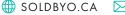
- The lender may order an appraisal on the home to verify that the market value supports the purchase price.
- Double check that your interest rates and mortgage payments are what you agreed upon.

## STEP FOUR: THE HOME STRETCH Final walkthrough of the home

- Go through the house with your agent to double check everything you agreed upon in your offer is present.
- Ensure that any repairs that were agreed upon in the transaction were completed.









## STEP FOUR: THE HOME STRETCH Closing the deal

- Bring everything you might need:
  - Form of identification
  - Any additional payment you may need
  - Sign the mortgage documents!

## STEP FOUR: THE HOME STRETCH Move in!

Celebrate! You now own your new home!













# HEATHER O'SULLIVAN

SALES REPRESENTATIVE



519.277.1199 or 905.691.1623



SOLDBYO.CA



HEATHER@SOLDBYO.CA

**Have any questions?** The home buying process can be confusing and stressful, but we're here to help! We strive to make the process as We strive to make the process as fun and exciting as possible as we guide you through the transaction from start to finish.

Let us know how we can help you find your dream home! Let's chat!



CLICK HERE TO

**BOOK A DIRECT CALL WITH ME** 



CLICK HERE TO CHAT WITH ME DIRECT ON MESSENGER M.ME/SOLDBYO



CLICK HERE TO CHAT WITH ME DIRECT ON INSTAGRAM

IG.ME/M/HEATHER.OSULLIVAN